



## CREATE A SUPER SLEUTH DECODER WHEEL INSPIRED BY MICKEY AND THE ANIMAL SPIES

**CALLING ALL SUPER SLEUTHS!** In *Mickey and the Animal Spies* there are lots of codes for whip smart heroine Mickey to crack. **YOUR MISSION**, should you choose to accept it, is to

WRITE AND DECODE YOUR OWN SECRET MESSAGES using the decoder below!





OXFORD

## All super sleuths will need:

- A print out of the two circles on this page
- Pen, glue stick and scissors
- Card
- Paper fastener (also known as a brad)

## Instructions

- Print out the two circles below and cut them out (with the help of an adult)
- 2) Stick the two circles onto card
  3) Write the alphabet onto the outer edge of both circles
- Align the circles one on top of the other and punch a hole in the middle
- 5) Insert and fold down the paper fastener
- 6) Start writing secret codes!

Simply rotate the top circle until the alphabets don't line up and then'translate' each letter of your message from one circle to the other.

**Y O** @OUPChildrens www.oxfordchildrens.co.uk Artwork © Becka Moor K71305





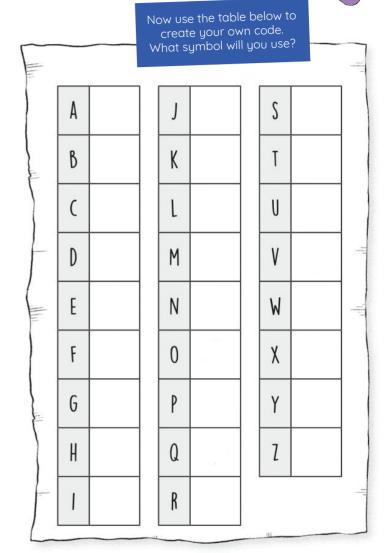
## CREATE YOUR OWN SECRET CODE INSPIRED BY MICKEY AND THE ANIMAL SPIES



In Mickey and the Animal Spies there are lots of codes for whip smart heroine Mickey to crack.

Ciphers and codes have been used throughout history to exchange messages, from morse code to number replacement codes. Here's one of our favourite codes, invented for this book! Use it to write your name and even a secret message.

A	()	J	J.	S	ബ്	
В	Les L	K	80-1 0-1	Ţ	E:M	
C	6	L	E	U		
D	e.	М	Sit.	V		-
E	P	N	Z:S	W		It
F		0	S.C.	χ		
G		Р		Y	000	
H	THUNG OF	Q	Ê	1	Fresto	
1	逊	R	t eo			-



MY NAME IN ANIMAL ALPHABET CODE IS:

@ @OUPChildrens
 www.oxfordchildrens.co.uk

Artwork © Becka Moor K71305

MY SECRET MESSAGE IS:

